

# Automated on-column tag cleavage and multistep purification of (histidine)<sub>6</sub> - and GST-tagged proteins

Intellectual Property Notice: The Biopharma business of GE Healthcare was acquired by Danaher on 31 March 2020 and now operates under the Cytiva<sup>™</sup> brand. Certain collateral materials (such as application notes, scientific posters, and white papers) were created prior to the Danaher acquisition and contain various GE owned trademarks and font designs. In order to maintain the familiarity of those materials for long-serving customers and to preserve the integrity of those scientific documents, those GE owned trademarks and font designs remain in place, it being specifically acknowledged by Danaher and the Cytiva business that GE owns such GE trademarks and font designs.

#### cytiva.com

GE and the GE Monogram are trademarks of General Electric Company.

Other trademarks listed as being owned by General Electric Company contained in materials that pre-date the Danaher acquisition and relate to products within Cytiva's portfolio are now trademarks of Global Life Sciences Solutions USA LLC or an affiliate doing business as Cytiva.

Cytiva and the Drop logo are trademarks of Global Life Sciences IP Holdco LLC or an affiliate. All other third-party trademarks are the property of their respective owners. © 2020 Cytiva

All goods and services are sold subject to the terms and conditions of sale of the supplying company operating within the Cytiva business. A copy of those terms and conditions is available on request. Contact your local Cytiva representative for the most current information.

For local office contact information, visit  $\underline{cytiva.com/contact}$ 

CY14976-06Jul20-PT

## **GE Healthcare**

# Automated on-column tag cleavage and multistep purification of (histidine)<sub>6</sub>- and GST-tagged proteins

P. Eklund, T. Frigård, T. Strömqvist, H.O. Andersson, M. Galin, E. Linde, L. Hedkvist, C. Markeland-Johansson, P. Liljedahl, A. Sjöberg, N. Pettersson, M. Nilsson and J.A. Simon GE Healthcare Bio-Sciences AB, Björkgatan 30, SE-751 84 Uppsala, Sweden

Introduction

Affinity tags are commonly used to facilitate purification of recombinant proteins. For several downstream applications, the affinity tag needs to be removed from the target protein. ÄKTAxpress™ is a parallel chromatography system that allows automated multistep purification of, for example, (histidine)<sub>6</sub>- and Glutathione S-Transferase (GST)tagged proteins. All purification protocols that begin with ion exchange or affinity chromatography can be combined with on-column tag cleavage. The following results are presented:

- Optimization of cleavage conditions
- Automated on-column tag cleavage and further multistep purification of target proteins

### ÄKTAxpress provides:

- Automated multistep purification of affinity-tagged proteins or antibodies
- Method wizard software tool for easy creation of purification protocols
- Intelligent peak detection and collection in intermediate capillary loops
- Optional on-column tag cleavage
- Up to four samples can be purified per module
- Up to twelve system modules in parallel can be controlled from one computer

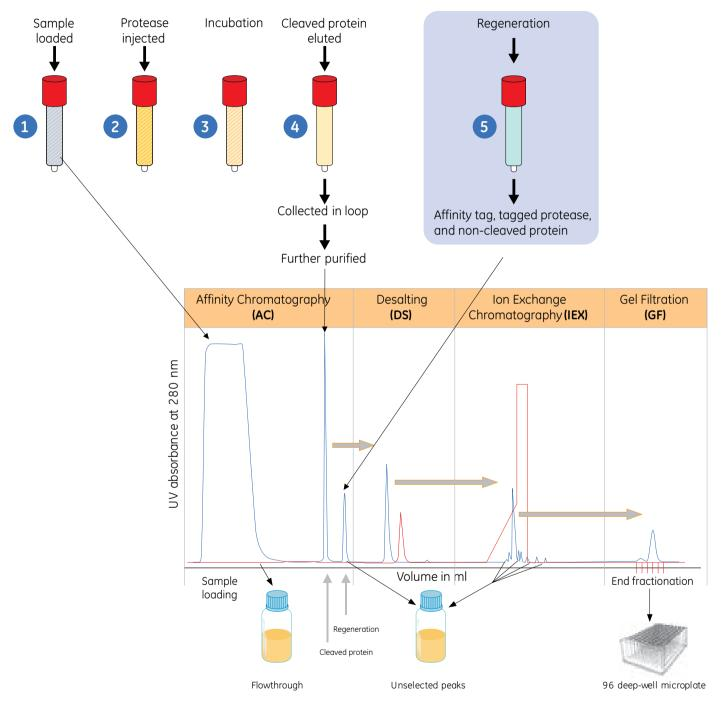


ÄKTAxpress has a modular design, with each module capable of purifying up to four proteins. ÄKTAxpress is available as a single module, or including several modules, such as the TWIN pack shown above.



# Principles of multistep purification including on-column tag cleavage

First, cleavage is performed on an affinity or ion exchange column. Cleaved protein is further purified by different combinations of desalting, ion exchange and affinity chromatography, and gel filtration (size-exclusion chromatography).

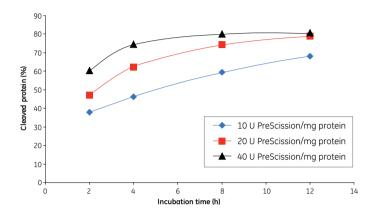


Note: This chromatogram is from a four-step purification including on-column cleavage using ÄKTAxpress software v1.0. In software v2.0, the regeneration of the affinity column is performed at the end of the purification scheme and its content collected in the fractionation plate.

#### Optimization of on-column tag cleavage

## Effect of protease concentration and incubation time

On-column cleavage efficiency was measured by varying PreScission<sup>™</sup> Protease concentration and incubation time using the GST-tagged protein GST-purα. Corresponding experiments were performed with AcTEV<sup>™</sup> Protease and the (histidine)<sub>6</sub>-tagged protein APC234 (data not shown).



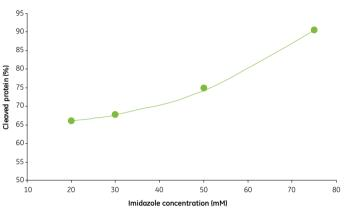
#### **Materials and Methods**

## Effect of protease concentration and incubation time

Column: Sample: Protease:	GSTrap <sup>™</sup> FF, 1 ml 0.5 mg GST-purα/run 10, 20, or 40 U of PreScission Protease (GST-tagged human rhinovirus 3C protease) per milligram GST-purα. Unit definition: One unit of PreScission Protease will cleave ≥ 90% of 100 µg of a test GST-tagged protein in cleavage buffer at 5°C for 16 h.
Binding and	50 mM Tris-HCl, 150 mM NaCl, 1 mM EDTA,
cleavage buffer:	1 mM DTT, pH 7.5
Elution buffer:	50 mM Tris-HCl, 10 mM reduced glutathione, pH 8.0
Temperature:	Cold room
System:	ÄKTAexplorer™ 100 with ÄKTA™ 3D Kit

#### Effect of imidazole concentration

For AcTEV Protease, the rate of on-column cleavage increased with higher imidazole concentration in the cleavage buffer. To avoid co-elution of AcTEV Protease and uncleaved protein with the cleaved target protein, the imidazole concentration was limited to 50 mM in further studies using ÄKTAxpress.



#### Effect of imidazole concentration

Column: Sample: Protease:	HisTrap <sup>TM</sup> HP, 1 ml 0.5 mg APC234/run 200 U of AcTEV [histidine] <sub>6</sub> -tagged tobacco etch virus (TEV) protease (Invitrogen) per milligram APC234. Unit definition: One unit AcTEV Protease cleaves $\geq$ 85% of 3 µg control substrate in 1 h at 30°C.
Binding buffer:	50 mM Tris-HCl, 500 mM NaCl, 20 mM imidazole, pH 7.5
Cleavage buffer:	50 mM Tris-HCl, 500 mM NaCl, 50 mM imidazole, pH 7.5
Elution buffer:	50 mM Tris-HCl, 500 mM NaCl, 500 mM imidazole, pH 7.5
Temperature: Incubation time: System:	Room temperature 4 h ÄKTAexplorer 100 with ÄKTA 3D Kit

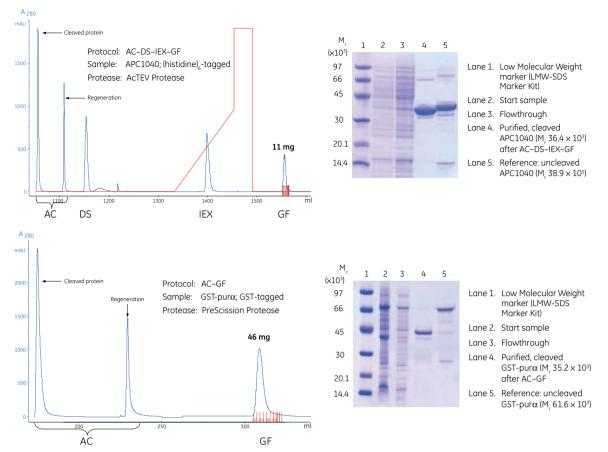
#### Results

Based on the experiments described above, the following conditions were selected for on-column cleavage experiments using ÄKTAxpress:

Protease	Temperature	Incubation time	U protease/ mg protein	Imidazole concentration in cleavage buffer
PreScission Protease	cold room	8 h	20	not applicable
AcTEV Protease	room temperature	8 h	200	50 mM

### Automatic tag removal using ÄKTAxpress

#### Two proteins – two proteases



Two proteins were cleaved and purified using two different protocols. High amounts of pure cleaved protein were obtained using both PreScission Protease and AcTEV Protease.

### **Materials and Methods**

#### Sample information

The (histidine)<sub>6</sub>-tagged proteins APC234 and APC1040, and the GST-tagged protein GST-pur $\alpha$  were used. All proteins were expressed in *E. coli*. After harvest, cell lysis was performed by sonication. The samples were clarified by centrifugation prior to sample loading.

#### **Cleavage conditions**

The optimized cleavage conditions were used.

#### Columns

- AC: HisTrap HP, 5 ml (for [histidine]<sub>6</sub>-tagged proteins)
- AC: GSTrap HP, 5 ml (for GST-tagged proteins)
- DS: HiPrep™ 26/10 Desalting
- IEX: RESOURCE™ Q, 6 ml
- GF: HiLoad™ 16/60 Superdex™ 75 pg

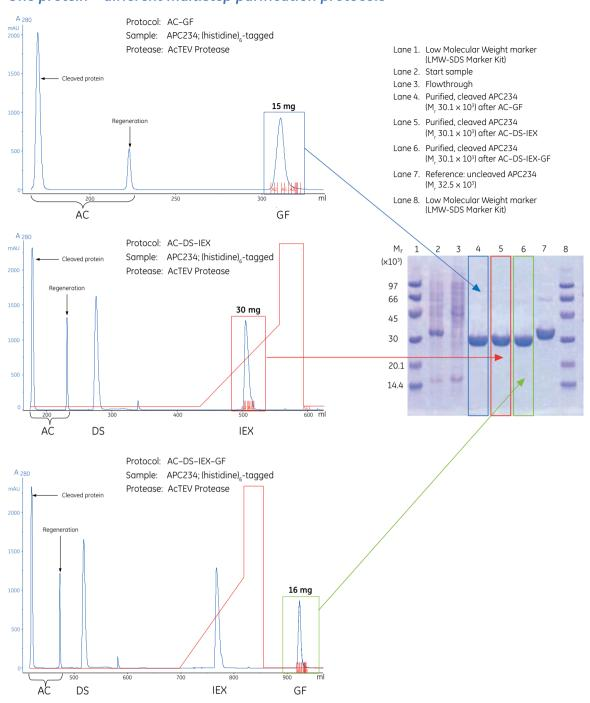
#### **Buffers**

AC (histidine) binding buffer:	50 mM Tris-HCl, 500 mM NaCl, 20 mM imidazole, pH 7.5
AC (histidine) cleavage buffer:	50 mM Tris-HCl, 500 mM NaCl, 50 mM imidazole, pH 7.5
AC (histidine) elution buffer:	50 mM Tris-HCl, 500 mM NaCl, 500 mM imidazole, pH 7.5
AC (GST) binding and cleavage buffer:	50 mM Tris-HCl, 150 mM NaCl, 1 mM EDTA, 1 mM DTT, pH 7.5
AC (GST) elution buffer:	50 mM Tris-HCl, 10 mM reduced glutathione, pH 8.0
DS and IEX binding buffer:	50 mM Tris-HCl, pH 8.0
IEX elution buffer:	50 mM Tris-HCl, 1 M NaCl, pH 8.0
GF buffer:	50 mM Tris-HCl, 150 mM NaCl, pH 7.5

#### Analysis

The purity of each sample was analyzed by Coomassie™ stained SDS polyacrylamide gels. The reduced samples were applied on 8–18% gradient or 12.5% homogenous ExcelGeI™ SDS polyacrylamide gels. Approximately 7.5 µg of protein was loaded per lane.

#### One protein – different multistep purification protocols



Three different multistep protocols were used to cleave and purify the same protein. Amounts of highly pure cleaved protein, sufficient for further applications such as structure determination, were obtained.

#### Conclusions

- Optimized conditions for on-column tag cleavage with PreScission Protease and AcTEV Protease were successful when using ÄKTAxpress multistep protocols.
- Automated on-column tag cleavage and purification of both (histidine)<sub>6</sub>- and GST-tagged proteins were performed.
  - Yields of tens of milligrams of cleaved protein were obtained.
  - All processed proteins were of high purity.

#### Acknowledgements

We are thankful to Dr. Darcy Birse at the Department of Biochemistry and Biophysics, Stockholm University, Stockholm, Sweden and TGN Biotech Inc., Québec, Canada, for providing us with GST-pura protein.

We are also grateful to Argonne National Laboratory, USA, for providing us with APC234 and APC1040, two soluble protein targets from the Midwest Center for Structural Genomics (www.mcsg.anl.gov).

## For local office contact information, visit www.gelifesciences.com/contact

GE Healthcare Bio-Sciences AB Björkgatan 30 751 84 Uppsala Sweden

www.gelifesciences.com/akta



## imagination at work

GE, imagination at work, and GE monogram are trademarks of General Electric Company.

ÄKTA, ÄKTAexplorer, ÄKTAxpress, ExcelGel, GSTrap, HiLoad, HiPrep, HisTrap, PreScission, RESOURCE, and Superdex are trademarks of GE Healthcare companies.

GST Gene Fusion Vectors: A license for commercial use of GST Gene Fusion Vectors under US patent 5,654,176 and equivalent patents and patent applications in other countries must be obtained from Millipore Corp (formerly Chemicon International Inc).

IMAC Sepharose products and Ni Sepharose products:

Purification and preparation of fusion proteins and affinity peptides comprising at least two adjacent histidine residues may require a license under US patent numbers 5,284,933 and 5,310,663, and equivalent patents and patent applications in other countries (assignee: Hoffman La Roche, Inc).

All third party trademarks are the property of their respective owners.

© 2004-2009 General Electric Company – All rights reserved.

First published Aug. 2004.

All goods and services are sold subject to the terms and conditions of sale of the company within GE Healthcare which supplies them. A copy of these terms and conditions is available on request. Contact your local GE Healthcare representative for the most current information

GE Healthcare UK Ltd, Amersham Place, Little Chalfont, Buckinghamshire, HP7 9NA, UK GE Healthcare Bio-Sciences Corp., 800 Centennial Avenue, P.O. Box 1327, Piscataway, NJ 08855-1327, USA

GE Healthcare Europe GmbH, Munzinger Strasse 5, D-79111 Freiburg, Germany GE Healthcare Bio-Sciences KK, Sanken Bldg., 3-25-1, Hyakunincho, Shinjuku-ku, Tokyo 169-0073, Japan